

NANYA ROAD, MUGANG ZHAOQING CITY GUANGDONG CHINA.

TEL:86-758-2875541,2870651,2877464,2876185,2877017 FAX:86-758-2878014

Http://www.ledtech.com.tw

SPECIFICATION

PART NO.: LT3JB3-4D-URC3-Z

2.0mm CYLINDRIC LED LAMP

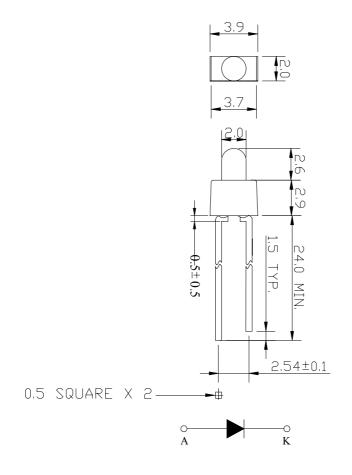




Approved by	Checked by	Prepared by		
Sam	Yang	Min Bao		

Description

This blue lamp is made with InGaN/Sapphire chip and water clear epoxy resin.



Notes:

- 1. ALL DIMENSIONS ARE IN mm.
- 2. TOLERANCE IS±0.25mm UNLESS OTHERWISE NOTED.

Description

	LED Cl		
Part No.	Material	Emitting Color	Lens Color
LT3JB3-4D-URC3-Z	InGaN/Sapphire	Blue	Water clear

REV.: 01 Date: 2006/04/03 Page: 1/5

LT3JB3-4D-URC3-Z

Absolute Maximum Ratings at Ta=25

Parameter	Symbol	Rating	Unit
Power Dissipation	PD	120	mW
Reverse Voltage	VR	5	V
D.C. Forward Current	If	30	mA
Reverse (Leakage) Current	Ir	50	μA
Peak Current(1/10Duty Cycle,0.1ms Pulse Width.)	If(Peak)	100	mA
Operating Temperature Range	Topr.	-25 to +85	
Storage Temperature Range	Tstg.	-40 to +100	
Lead Soldering Temp.(1.6mm from body) for 5 seconds	Tsol.	260	
Electrostatic discharge	ESD.	6000	V

Electrical and Optical Characteristics:

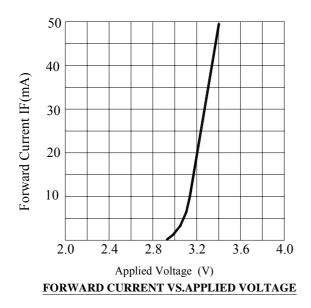
Parameter	Symbol	Condition	Min.	Тур.	Max.	Unit
Luminous Intensity	Iv	If=20mA	150	300		mcd
Forward Voltage	Vf	If=20mA		3.2	4.0	V
Dominant Wavelength	λD	If=20mA		465		nm
Reverse (Leakage) Current	Ir	Vr=5V			50	μΑ
Viewing Angle	2 1/2	If=20mA		25		deg
Spectrum Line Halfwidth	Δλ	If=20mA		26		nm

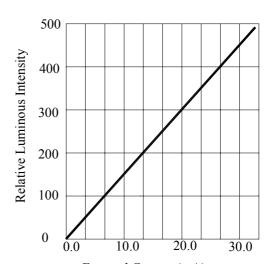
NOTE: THE DATAS TESTED BY IS TESTER

REV.: 01 Date: 2006/04/03 Page: 2/5



Typical Electrical / Optical Characteristics Curves:



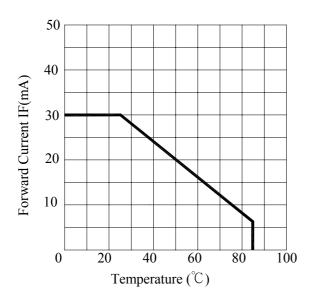


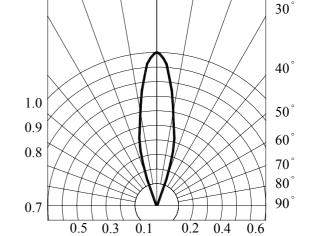
Forward Current (mA)
FORWARD CURRENT VS. LUMINOUS INTENSITY

 0°

10°

 20°





FORWARD CURRENT VS. AMBIENT TEMPERATURE

RADIATION DIAGRAM

REV.: 01 Date: 2006/04/03 Page: 3/5



LT3JB3-4D-URC3-Z

2.0mm CYLINDRIC LED LAMP

Precautions:

TAKE NOTE OF THE FOLLOWING IN USE OF LED

1. Temperature in use

Since the light generated inside the LED needs to be emitted to outside efficiently, a resin with high light transparency is used; therefore, additives to improve the heat resistance or moisture resistance (silica gel, etc) which are used for semiconductor products such as transistors cannot be added to the resin.

Consequently, the heat resistant ability of the resin used for LED is usually low; therefore, please be careful on the following during use.

Avoid applying external force, stress, and excessive vibration to the resins and terminals at high temperature. The glass transition temperature of epoxy resin used for the LED is approximately 120-130 .

At a temperature exceeding this limit, the coefficient of liner expansion of the resin doubles or more compared to that at normal temperature and the resin is softened.

If external force or stress is applied at that time, it may cause a wire rupture.

2. Soldering

Please be careful on the following at soldering.

After soldering, avoided applying external force, stress, and excessive vibration until the products go to cooling process (normal temperature), <Same for products with terminal leads>

(1) Soldering measurements:

Distance between melted solder side to bottom of resin shall be 1.6mm or longer.

- (2) Solder dip: Preheat: 90 max. (Backside of PCB), Within 60 seconds Solder bath: 260±5 (Solder temperature), Within 5 seconds
- (3) Soldering iron: 350 max. (Temperature of soldering iron tip), Within 3 seconds

3. Insertion

Pitch of the LED leads and pitch of mounting holes need to be same

4. Others

Since the heat resistant ability of the LED resin is low, SMD components are used on the same PCB, please mount the LED after adhesive baking process for SMD components. In case adhesive baking is done after LED lamp insertion due to a production process reason, make sure not to apply external force, stress, and excessive vibration to the LED and follow the conditions below.

Baking temperature: 120 max. Baking time: Within 60 seconds

If soldering is done sequentially after the adhesive baking, please perform the soldering after cooling down the LED to normal temperature.

REV.: 01 Date: 2006/04/03 Page: 4/5



LT3JB3-4D-URC3-Z

2.0mm CYLINDRIC LED LAMP

ENCASED TYPE



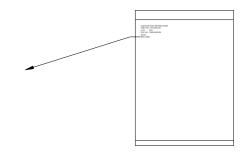
LEDTECH ELECTRONICS CORP.

PART NO :LTXXXX-XX

Q'TY : PCS

LOT NO :XXXXXXXXX

DATE : BIN CODE:

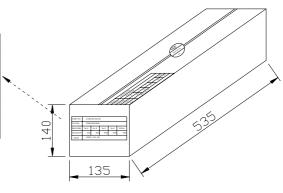


INNER BOX

QUANTITY: 50 PACKETS

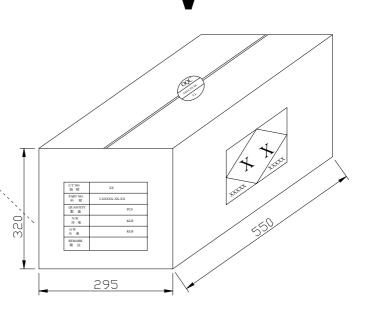
TOTAL: 10,000 PCS

PART NO.	LXXXXX-XX-XX				
LOT NO.	xxxxxxxxx				
BIN CODE	Xx X	Xx X	Xx X	Xx X	TOTAL
QUANTITY	PCS	PCS	PCS	PCS	PCS
DATE	XXXX, XX, XX				



OUTER CARTON QUANTITY: 4 BOX TOTAL: 40,000 PCS

C/T NO. 箱 號	XX
PART NO. 料 號	LXXXXX-XX
QUANTITY 數 量	PCS
N.W. 净 重	KGS
G.W. 毛 重	KGS
REMARK 備 註	



REV.: 01 Date: 2006/04/03 Page: 5/5